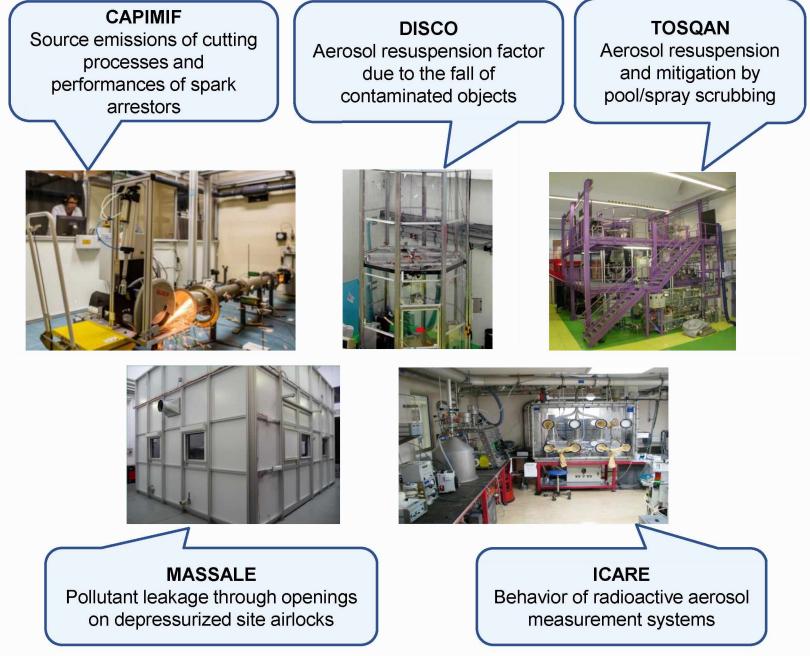


Contribution of IRSN R&D to reducing the risks of airborne pollutants dispersion during the dismantling of nuclear facilities

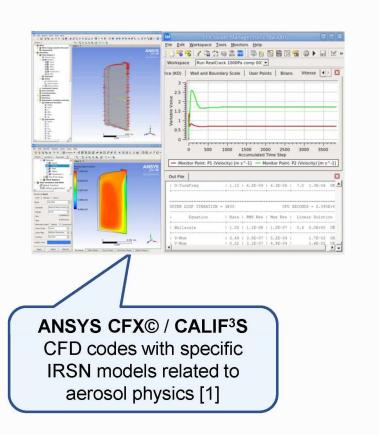
INTRODUCTION


Dispersion of radioactive substances during dismantling operations constitutes a major risk, especially for workers. To assess and reduce this risk, IRSN conducts research work on four main topics: aerosol source term, contamination transfers, behavior of containment equipment and airborne contamination metrology.

EXPERIMENTAL MEANS



NUMERICAL MEANS






Cutting of materials

Since 1990s, IRSN has been conducting several research projects aimed at characterizing the production of airborne particles emitted by materials cutting [2-3]. More recently, IRSN is involved in a French consortium to assess the production of secondary emissions generated by the cutting of the corium of Fukushima damaged reactors [4].

Materials: steel plates or blocks, simulants of corium (in-vessel, ex-vessel),.



Laser cutting of stainless block and submicronic particles produced (LD-SAFE European project)

Concrete bush-hammering



Concrete structures of nuclear facilities can be activated by the neutron flux (or their surfaces may become contaminated) and must be cleaned up. IRSN measured the particle airborne release fraction during concrete scarifying operations in a confined ventilated chamber (CSTB's facility) [5].

Scarifying operations of a concrete slab using a manually propelled industrial milling machine

Walking on contaminated floor





Aerosol resuspension during operator walking

L. Ricciardi, L. Bouilloux, F. Gensdarmes, E. Porcheron, C. Prévost

IRSN (Institut de Radioprotection et de Sûreté Nucléaire), PSN-RES, SCA, 91192 Gif-sur-Yvette, France


R&D ON AEROSOL SOURCE TERM


R&D ON CONTAMINATION TRANSFERS

Efficiency of the confinement provided by site airlocks

A dynamic confinement is applied to depressurized enclosures (airlocks) to prevent the leakage of pollutants outside. ISO 16647 standard recommends maintaining a constant value for inward inflow velocity near each nominal or accidental opening, but flow inversion can occur and lead to pollutant leakage. IRSN research enabled a velocity criterion to be defined [6].








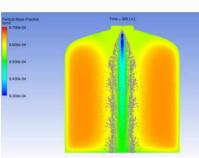
Flexible airlock in the MASSALE facility

Pollutant leakage through an opening on a depressurized enclosure, induced by an internal counter-jet

Performance of capture and mitigation means

In the framework of Fukushima corium retrieval, IRSN simulated the aerosol transport and deposition inside the reactor pedestal due to the airflows coming from the laser cutting head and assessed the efficiency of sprays to help mitigating the dispersed aerosols [7].






Deposition of 10 µm aerosol on the pedestal of the damaged reactors of Fukushima Daiichi

Aerosol scavenging by spraying droplets in the TOSQAN facility

R&D ON BEHAVIOR OF CONTAINMENT EQUIPMENT

IRSN measured the characteristics (temperature, diameter and velocity) of the incandescent particles produced by a cut-off grinder or a plasma torch [8], and the performance of different spark arrestors aimed at protecting HEPA filters [9].



The CAPIMIF facility with the measuring section of incandescent particles



High-speed camera visualization of incandescent particle trails




Cutting tools: laser Nd:YAG (CEA's facility) in air and underwater, grinder, plasma torch,.

Measurements: mass concentration. particle size distribution and morphology



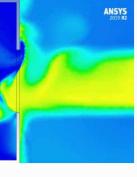


Cutting of corium simulant with a grinder and a plasma torch in the CAPIMIF facility



Aerosols resuspension due to operators' walking was evaluated by experiments in a ventilated room and by CFD simulations of the pose and lifting of a shoe on the ground.





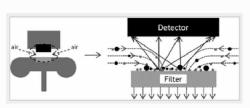


Spark arrestors and HEPA filter tested

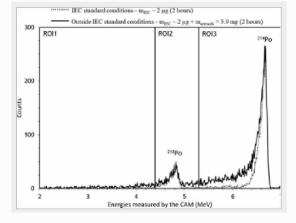
R&D ON AIRBORNE CONTAMINATION METROLOGY

IRSN performs assessment and research on Continuous Air Monitoring systems (CAMs) in IEC standard and other conditions. In particular, the presence of dust during dismantling operations can generate false alarms. A correlation was highlighted between the background of the natural radon progenies and the aerosol mass of coarse non-radioactive aerosols sampled by the CAM [10].





Deposition of natural radioactive and non-radioactive particles on the filter of the sampling head



Energy spectra measured by the CAM under IEC standard condition and under simulated dismantling site conditions

CAM used for the study on the impact of the coarse indoor nonradioactive aerosols on the background radon progenies compensation

REFERENCES

[1] Gélain T. et al. (2021) Development and validation of an agglomeration model for CFD simulations of aerosol dispersion in the frame of Fukushima fuel debris retrieval, Journal of Nuclear Science and Technology, 58 (6)

[2] Pilot G. et al. (2008) Measurement of secondary emissions during laser cutting of steel equipments, Nuclear Engineering and Design, 238

[3] Peillon S. et al. (2017) Aerosol characterization and particle scrubbing efficiency of underwater operations during laser cutting of steel components for dismantling of nuclear facilities, Aerosol and Air Quality Research, 17

[4] Porcheron E. et al. (2021) Fukushima Daiichi fuel debris retrieval: results of aerosol characterization during laser cutting of non-radioactive corium simulants, Journal of Nuclear Science and Technology, 58 (1)

[5] Sow M. et al. (2020) Aerosol release fraction by concrete scarifying operations and its implications on the dismantling of nuclear facilities, Journal of Hazardous Materials, 400

[6] Rida Z. et al. (2022) Experimental study of backflow air leakage through an opening from a depressurized enclosure, Journal of Nuclear Science and Technology, 59 (6)

[7] Porcheron E. et al. (2022) Assessment of Spray and Pool Scrubbing Efficiencies for Means of Mitigation Against Aerosol Dispersion in the Context of Fuel Debris Retrieval at Fukushima Daiichi: Part I/II, Journal of Nuclear Engineering and Radiation Science, 8 (3)

[8] Marchal P. et al. (2015) Characterization of incandescent particles emitted by a cut-off grinder during decommissioning operations for evaluating filter degradation, Journal of Nuclear Engineering and Radiation Science, 1(2)

[9] Bourrous S. et al. (2023) Characterization of the degradation of HEPA filters protected by different spark arrestors for various cutting means and cutting conditions (2023), Journal of Nuclear Engineering and Radiation Science, 9(1)

[10] Hoarau G. et al. (2022) Impact of the Coarse Indoor Non-radioactive Aerosols on the Background Radon Progenies' Compensation of a Continuous Air Monitor, Health Physics, 122 (5)